



# THE ELPUMPS® **PRODUCT FAMILY**



Clean water pumps 6

Sump pumps

Dirty water pumps 10

Sewage pumps

High-pressure submersible pumps 14

16 Deep well pumps

Centrifugal pumps 18

Garden jet pumps

Automatic garden jet pumps 22

Domestic waterworks, 25 L

Automatic domestic waterworks, 25 L 26



Domestic waterworks, 50 L

Automatic domestic waterworks, 50 L 30



Accessories



# **ELPUMPS**



# WHO ARE WE?

Elpumps is a European manufacturer of pumps that uses advanced technology to produce goods of the highest quality. Started as a family firm, the parent company was founded almost three decades ago by the current owners. Thanks to rapid and stable growth, it grew into an international corporation by the start of the 2000s. The Elpumps international headquarters is situated in Switzerland, while the manufacturing and development center is located in Hungary, within the European Union.

# **PAST**

The company launched operations 25 years ago and became a key player in the Hungarian pump manufacturing and water utilization business by capitalizing on the uniformly developing European market.

# **PRESENT**

Elpumps products are now sold in a number of European countries, including Austria, the Czech Republic, Finland, France, Italy, Norway, Slovenia, Sweden and Russia too.

Through our contractual partners, the Elpumps service network covers the entire European continent. Our qualified technicians serve our customers by answering their operations-related questions and providing consultancy services and repairs under and outside of guarantee. Our aim is to offer our customers a quick and professional solution to every need that may arise.

# **FUTURE**

Since our beginnings, creating value has been the cornerstone of the Elpumps strategy. Our aim is to produce goods of outstanding quality to satisfy the most demanding customers without compromise. This means that going forward, we will continue to design products with a long service life, optimal consumption, great performance and safe operation.

Our company always strives toward continuous rejuvenation, with progressive thinking and planning. Our aim is to make our products better, more economical and more robust and durable – even when they are used for the most demanding applications. This is why we continuously search for and explore a large variety of materials and smarter operating solutions to reach our goals.

# INNOVATION

The key objective of our research division is to continuously modernize and develop the Elpumps product portfolio by utilizing new technologies and modern materials with better specifications.

However, the basic operating principles of pump manufacturing have long remained constant. That means that our products already use proven and reliable technologies, and only need improvements to provide more efficient and convenient operations and a higher level of performance.


Our customers can order our products quickly and securely from the comfort of their own home. We launched our manufacturer's webshop in 2017 in response to increasing demand for our products and positive feedback from satisfied clients. We aim to build on our shared success and make the webshop available in a number of European countries so our customers can purchase our high-quality products directly from the manufacturer and enjoy the best available prices.

To ensure quick and reliable delivery, we only work with well-respected, professional logistics partners in every country where we operate.

### **PARTNERS**

To provide solutions for our customers' needs and to make our quality products available in more and more countries, we have formed partnerships with a number of local distributors. Thanks to our solid reputation, our network of retail and wholesale partners is growing.

Our successful partnerships are based on shared values, a thorough knowledge of local needs, and our high-quality products and services.



www.elpumps.com

# **SUBMERSIBLE PUMPS**

# FOR CLEAN AND DIRTY WATER

CT 3274 W

CT 4274 W

CT 3674

Elpumps submersible pumps for clean and slightly dirty water are renowned for their high efficiency, low long-term costs and high operating reliability, making them ideal for a wide variety of applications. The Elpumps CT series offers high resistance to suspended solids, thermal overload protection and easy maintenance. The pumps can even be fully submerged up to 5 meters for efficient water removal, pumping clean water at low pressure with a flow rate of up to 15,000 liters/hour thanks to their powerful 600W / 800W motors.

### **STRUCTURE**

The pump motor casing and shaft are composed of INOX stainless steel, and the impeller and other structural elements are made of high-grade, corrosion-proof NORYL PPO polymer. The shaft is jointly sealed with a springloaded seal ring (gasket) and a modern slide-ring axial



# **FEATURES AND BENEFITS**

- Powerful 600W / 800W motor
- · Flow rate of up to 15,000 liters/hour
- Maximum immersion depth of 5 meters
- Durable, non-corrosive, rust-proof materials
- The pre-filter screens solid pieces of up to
- Drawing water from even 5 mm off the bottom
- · Integrated float switch, auto start/stop function
- Fitted with 10-meter H05 RN-F 3G 0.75 mm<sup>2</sup>
- · Thermal overload protection
- · 2-year guarantee

# **APPLICATION**

- · Automatic pumping of clean water from wells, tanks or reservoirs
- · Flood irrigation in greenhouses, horticulture and small-scale agriculture
- · Water supply for livestock farming
- · Emergency draining of slightly dirty water from flooded areas or rooms
- · Lowering groundwater
- · Rainwater harvesting
- · Emptying of pools, ponds, sumps, flooded cellars, flat roofs and boat bilges



Head (H), m

Package dimensions



Flow rate (O ). m<sup>3</sup>/h



160 x 190 x 325 mm



160 x 190 x 365 mm

max,,,			
	CT 3274 W	CT 4274 W	CT 3674
Maximum power input	600 W	800 W	600 W
Voltage / Frequency	230 V / 50 Hz	230 V / 50 Hz	230 V / 50 Hz
Maximum immersion depth	5 m	5 m	5 m
Maximum flow rate	10 m³/h	15 m³/h	10,8 m³/h
Maximum delivery head	10 m	12 m	8 m
Discharge port diameter	1 1/4"	1 1/4"	1 1/4"
Maximum delivery temperature	35 °C	35 °C	35 °C
Power cable type	H05 RN-F 3G 0,75 mm <sup>2</sup>	H05 RN-F 3G 0,75 mm <sup>2</sup>	H05 RN-F 3G 0,75 mm <sup>2</sup>
Power cable length	10 m	10 m	10 m
Gross weight	5 kg	5,5 kg	5 kg

160 x 190 x 325 mm

# **SUBMERSIBLE PUMPS**

# FOR SEWAGE

Elpumps submersible pumps for dirty water are renowned for their high efficiency, low long-term costs and high operating reliability, making them ideal for a wide variety of applications. Elpumps CT series water pumps for sewage offer high resistance to suspended solids, thermal overload protection and easy maintenance. The pumps can be fully submerged up to 5 meters for efficient water removal, pumping clean water at low pressure with a flow rate of up to 16,000 liters/hour thanks to the powerful 450W / 650W /850W motors.

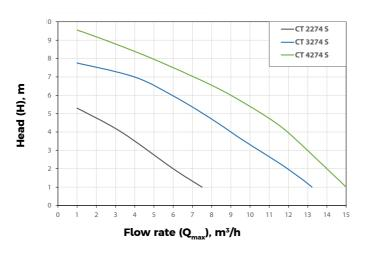
# **APPLICATION**

- · Reliable pumping of sewage with dirt particles up to 30
- · Draining of slightly dirty water from construction sites
- · Automatic draining of dirty water and sewage from cesspools, wells, tanks or reservoirs
- · Flood irrigation in greenhouses, horticulture and smallscale agriculture
- · Water supply for livestock farming
- · Emergency draining of flooded areas or rooms
- · Lowering groundwater
- · Rainwater harvesting
- · Emptying of pools, ponds, sumps and flooded cellars



### **FEATURES AND BENEFITS**

- Powerful 450W / 650W / 850W motor
- Flow rate of up to 16,000 liters/hour
- · Maximum immersion depth of 5 meters
- Maximum delivery head of up to 10 meters
- Durable, non-corrosive, rust-proof materials Able to pass solids of up to 30 mm in diameter
- Integrated float switch, auto start/stop function
- Fitted with 10-meter H05 RN-F 3G 0.75 mm<sup>2</sup> cable
- · Thermal overload protection
- · 2-year guarantee



# **STRUCTURE**

The pump motor casing and shaft are composed of INOX stainless steel, and the impeller and other structural elements are made of high-grade, corrosion-proof NORYL PPO polymer. The shaft is jointly sealed with a spring-loaded seal ring (gasket) and a modern slide-ring axial



	CT 2274 S	CT 3274 S	CT 4274 S
Maximum power input	450 W	650 W	850 W
Voltage / Frequency	230 V / 50 Hz	230 V / 50 Hz	230 V / 50 Hz
Maximum immersion depth	5 m	5 m	5 m
Maximum flow rate	9 m³/h	14 m³/h	16 m³/h
Maximum delivery head	6 m	8 m	10 m
Discharge port diameter	1 1/4"	1 1/4"	1 1/4"
Maximum delivery temperature	35 °C	35 °C	35 °C
Maximum grain size	20 mm	30 mm	30 mm
Power cable type	H05 RN-F 3G 0,75 mm <sup>2</sup>	H05 RN-F 3G 0,75 mm <sup>2</sup>	H05 RN-F 3G 0,75 mm <sup>2</sup>
Power cable length	10 m	10 m	10 m
Gross weight	4,5 kg	5 kg	5,5 kg
Package dimensions	160 x 190 x 325 mm	160 x 190 x 325 mm	160 x 190 x 325 mm

# FREE-FLOW (VORTEX)

# SUBMERSIBLE PUMPS FOR SEWAGE

NEPTUN INOX

BTSZ 400

BTSZ 400 SPECIAL BTSZ 600 SPECIAL

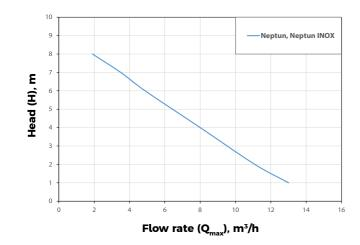
Elpumps free-flow (Vortex) submersible pumps provide a free flow-through passage of solids and liquids, minimizing the risk of jamming and low performance. Tough, durable, corrosion-proof materials make these pumps ideal for a wide range of dirty water pumping applications. Each pump is fitted with a low-consumption electric motor with overload protection and a float switch for automatic water level control.

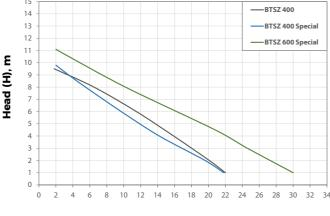
Stylish design, improved technology and innovative materials are the main features behind the new Elpumps NEPTUN free-flow (Vortex) pumps, engineered for easy use and extreme reliability. As the Vortex system allows dirty water drainage without fear of the impeller clogging, Elpumps NEPTUN water pumps can be used for domestic and industrial applications where the water, such as groundwater, sewage water or other types of surface water, contains suspended solids of up to

### **STRUCTURE**

The pump motor casing and shaft are composed of INOX stainless steel, the hydraulic case is constructed of cast iron or INOX steel, and the impeller is made of high-grade, corrosion-proof NORYL PPO polymer, gray cast iron or INOX steel. The shaft is jointly sealed with a spring-loaded seal ring (gasket) and a modern slide-ring axial seal.







# Flow rate (Q<sub>max</sub>), m<sup>3</sup>/h

### **APPLICATION**

- Reliable pumping of sewage with dirt particles up to 35
- · Draining of slightly dirty water from construction sites
- · Automatic draining of dirty water from cesspools, wells,
- · Flood irrigation in greenhouses, horticulture and smallscale agriculture
- · Water supply for livestock farming
- · Emergency draining of flooded areas or rooms
- · Lowering groundwater
- · Rainwater harvesting
- · Emptying of pools, ponds, sumps and flooded cellars

# **FEATURES AND BENEFITS**

- Powerful 800W / 1200W / 1600W motor
- · Flow rate of up to 32,000 liters/hour
- Maximum immersion depth of 5 meters
- Maximum delivery head of up to 12 meters
- Durable, non-corrosive, rust-proof materials
- Able to pass solids of up to 35 mm in diameter
- Integrated float switch, auto start/stop function • Fitted with 10-meter H07 RN-F 3G 0.75/1 mm<sup>2</sup> cable
- · Thermal overload protection
- · Light weight and compact size (5,5 kg)
- · 2-year guarantee











	NEPTUN	NEPTUN INOX	BTSZ 400	BTSZ 400 SPECIAL	BTSZ 600 SPECIAL
Maximum power input	800 W	800 W	1200 W	1200 W	1600 W
Voltage / Frequency	230 V / 50 Hz	230 V / 50 Hz	230 V / 50 Hz	230 V / 50 Hz	230 V / 50 Hz
Maximum immersion depth	5 m	5 m	5 m	5 m	5 m
Maximum flow rate	15 m³/h	15 m³/h	24 m³/h	24 m³/h	32 m³/h
Maximum delivery head	9 m	9 m	10 m	11 m	12 m
Discharge port diameter	1 1/4"	1 1/4"	1 ½"	1 ½"	1 ½"
Max. delivery temperature	35 °C	35 °C	35 °C	35 °C	35 °C
Maximum grain size	30 mm	30 mm	35 mm	35 mm	35 mm
Power cable type	H07 RN-F 3g 1 mm²	H07 RN-F 3G 0,75mm <sup>2</sup>	H07 RN-F 3G 1 mm <sup>2</sup>	H07 RN-F 3G 1 mm <sup>2</sup>	H07 RN-F 3G 1 mm <sup>2</sup>
Power cable length	10 m	10 m	10 m	10 m	10 m
Gross weight	8 kg	5,5 kg	1 <b>3</b> kg	12,5 kg	15 kg
Package dimensions	200 x 165 x 380 mm	200 x 165 x 380 mm	220 x 185 x 450 mm	220 x 185 x 450 mm	220 x 185 x 450 mm

# **SUBMERSIBLE CUTTER PUMPS**

# FOR SEWAGE

BT 4877 K

BT 4877 K INOX

BT 4877 K SPECIAL

BT 6877 K

BT 6877 K INOX

BT 6877 K SPECIAL

Elpumps submersible cutter pumps for sewage are engineered for maximum reliability and efficiency. The Elpumps BT series is specifically designed for a range of dewatering, drainage and wastewater applications, where solids have to be cut into small particles to enable the liquid to move smoothly and minimize the clogging that may occur with regular pumps. Elpumps cutter pumps can handle waste solids of up to 30 mm and feature automatic shutdown when the water level drops, as well as thermal overload protection. For additional protection, Elpumps cutter pumps are equipped with a residual-current device that instantly breaks the electric circuit when the impeller becomes clogged to prevent serious damage to the motor.

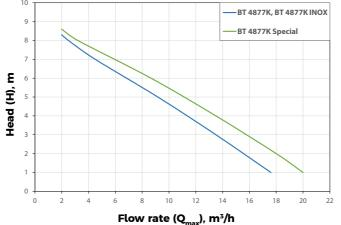
### **STRUCTURE**

The Elpumps submersible cutter pump casing and shaft are composed of INOX stainless steel, with excellent resistance to aggressive sewage waters. The engine cover is made of corrosion-proof plastic or INOX steel, and the hydraulic case and impeller are made of cast iron. The shaft is sealed with a modern ceramic-silicon axial seal. The durable materials ensure reliable and efficient operation and the long life of the pump.

# **APPLICATION**

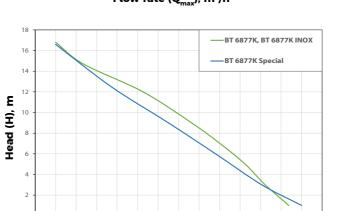
- Pumping of sewage with small solid particles or organic waste, where grinding is necessary
- Reliable pumping of sewage with dirt particles up to 30 mm in size
- $\boldsymbol{\cdot}$  Draining of slightly dirty water from construction sites
- Automatic draining of dirty water from cesspools, wells, tanks or reservoirs

# BT 487 K INOX BT 4877K, BT 487K, BT 487



### **FEATURES AND BENEFITS**

- Powerful 900W / 1600W motor
- · Flow rate of up to 28,000 liters/hour
- · Maximum immersion depth of 5 meters
- · Maximum delivery head of up to 18 meters
- · Durable, non-corrosive, rust-proof materials
- Able to pass solids of up to 30 mm in diameter
  Integrated float switch, auto start/stop function
- · Fitted with 10-meter H07 RN-F 3G 1 mm<sup>2</sup> cable
- · Thermal overload protection
- · 2-year guarantee



Flow rate (Q<sub>max</sub>), m<sup>3</sup>/h



	BT 4877 K	BT 4877 K INOX	BT 4877 K SPECIAL	BT 6877 K	BT 6877 K INOX	BT 6877 K SPECIAL
Maximum power input	900 W	900 W	900 W	1600 W	1600 W	1600 W
Voltage / Frequency	230 V / 50 Hz					
Maximum immersion depth	5 m	5 m	5 m	5 m	5 m	5 m
Maximum flow rate	20 m³/h	20 m³/h	22 m³/h	26 m³/h	26 m³/h	28 m³/h
Maximum delivery head	10 m	10 m	10 m	18 m	18 m	18 m
Discharge port diameter	1 1/4"	1 1/4"	1 ½"	1 1/4"	1 1/4"	1 ½"
Maximum delivery temperature	35 °C					
Power cable type	H07 RN-F 3G 1 mm <sup>2</sup>					
Power cable length	10 m					
Gross weight	11 kg	11 kg	11 kg	15 kg	15 kg	15 kg
Package dimensions	220 x 190 x 450 mm					

# SUBMERSIBLE DEEP-WELL PUMPS

# FOR CLEAN WATER

MULTI DRAIN 5600/34 MULTI DRAIN 5600/54

The Multi Drain series incorporates Elpumps' highest hydraulic performance submersible deepwell pumps, built to deliver optimum performance during periods of high demand.

Characterized by a robust build, a powerful 900W / 1200W motor, 3-5 high-performance impellers and a delivery head of up to 54 m, Multi Drain pumps are perfect for all kinds of deep-well drainage tasks. The tough, durable, corrosion-proof materials offer high resistance to suspended solids. Multi Drain pumps are fitted with an integrated automatic float switch and have a low-consumption electric motor with thermal overload protection.

Ideal for pumping clean water from bored wells, irrigating gardens and green areas by flooding or sprinkler and for dewatering flooded areas, pools, fountains and hobby applications in general, Elpumps Multi Drain pumps are perfect for both domestic and light commercial use.

# **MULTI DRAIN** 5600/54 **MULTI DRAIN** 5600/34 111111111 COLUMN TO THE

# **STRUCTURE**

The pump motor casing and shaft are composed of INOX stainless steel, the hydraulic case is constructed of cast iron, and the impellers are made of high-grade, corrosionproof NORYL PPO polymer. The shaft is jointly sealed with a spring-loaded seal ring (gasket) and a modern slide-ring axial seal.

### **APPLICATION**

- $\boldsymbol{\cdot}$  Automatic water pumping from bored wells, tanks or reservoirs
- · Delivering clean water to operate high-pressure garden irrigation systems
- · Irrigation in greenhouses, horticulture and small-scale agriculture
- · Flood irrigation for gardens
- · Water supply for livestock farming
- · Lowering groundwater
- · Rainwater harvesting
- · Emptying of pools, ponds and flooded cellars

# **FEATURES AND BENEFITS**

- Powerful 900W / 1200W motor
- · Equipped with 3 or 5 impellers
- Maximum immersion depth of 20 meters
- Maximum delivery head of up to 54 meters
- Professional IPX8 waterproof sealing
- · Class I. electric shock protection
- · Durable, non-corrosive, rust-proof materials
- Integrated float switch, auto start/stop function
- Fitted with 20-meter H07 RN-F 3G 1 mm<sup>2</sup>
- Thermal overload protection
- · 2-year guarantee



	MULTI DRAIN 5600/34	MULTI DRAIN 5600/54
Maximum power input	900 W	1200 W
Voltage / Frequency	230 V / 50 Hz	230 V / 50 Hz
Maximum immersion depth	5 m	5 m
Maximum flow rate	5,6 m³/h	5,6 m³/h
Maximum delivery head	34 m	54 m
Discharge port diameter	1"	1"
Number of impellers	3	5
Total suspended solids	<b>20</b> g/m³	$20 \text{ g/m}^3$
Maximum delivery temperature	35 °C	35 °C
Power cable type	H07 RN-F 3G 1 mm <sup>2</sup>	H07 RN-F 3G 1 mm <sup>2</sup>
Power cable length	20 m	<b>20</b> m
Gross weight	10,5 kg	1 <b>2</b> kg
Package dimensions	220 x 185 x 420 mm	220 x 185 x 420 mm

# SUBMERSIBLE DEEP-WELL TUBE PUMPS

# FOR CLEAN WATER

BP 1/4 ProLine BP 3/3 ProLine BP 10/4 ProLine BP 14/4 ProLine BP 18/3 ProLine

Elpumps BP series high-quality, submersible deep-well tube pumps cover a wide range of domestic and agricultural applications where efficient water pumping from great depths is required for water supply or irrigation purposes and also offer a solution to reduce water shortage problems in remote areas with special climatic or geographic conditions.

The BP series is made with a high-grade INOX stainless steel casing to ensure efficient corrosion resistance and long product life in even the most demanding environments. If connected with a pressure tank, the submersible tube pumps can also operate as domestic waterworks.

### **STRUCTURE**

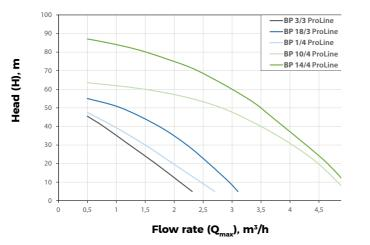
Elpumps submersible deep-well tube pumps consist of two main parts, the motor at the bottom and the pump unit on top. The structure allows for quick and easy repair or maintenance as the two units can be disassembled by loosening the screws without difficulty or effort. The reliable long-term operation of the pumps is guaranteed by a motor of up to 1600W, the INOX stainless steel casing with IPX8 waterproof seal, and the 1-18 bronze or high-grade, corrosion-proof NORYL PPO polymer impellers.

# **FEATURES AND BENEFITS**

- · Powerful 1000W-1400W motor
- · Maximum immersion depth of 10 meters
- · Maximum delivery head of up to 90 meters
- · 3" or 4" diameter
- · Professional IPX8 waterproof sealing
- · Class I. electric shock protection
- · Durable, non-corrosive, rust-proof materials
- · Fitted with 20-meter H07 RN-F 4G 1 mm<sup>2</sup> cable
- · Thermal overload protection
- · 2-year guarantee

# **APPLICATION**

- · Automatic water pumping from deep levels
- · Water supply in remote areas with special conditions
- · Delivering clean water to operate high-pressure garden irrigation systems
- · Creating pressure in water supply systems for small buildings
- · Irrigation in greenhouses, horticulture and small-scale agriculture
- · Flood irrigation for gardens
- · Water supply for livestock farming
- · Lowering groundwater





	BP 1/4 ProLine	BP 3/3 ProLine	BP 10/4 ProLine	BP 14/4 ProLine	BP 18/3 ProLine
Maximum power input	1300 W	1100 W	1100 W	1400 W	1000 W
Voltage / Frequency	230 V / 50 Hz				
Maximum immersion depth	10 m				
Maximum flow rate	3 m³/h	2,5 m³/h	5,2 m³/h	5,2 m³/h	3,3 m³/h
Maximum delivery head	55 m	57 m	65 m	90 m	60 m
Discharge port diameter	1"	1"	1 1/4"	1 1/4"	1"
Pump diameter	4"	3"	4"	4"	3"
Number of impellers	1	3	10	14	18
Total suspended solids	20 g/m³	20 g/m <sup>3</sup>	20 g/m³	20 g/m³	20 g/m³
Maximum delivery temperature	35 °C				
Power cable type	H07 RN-F 4G 1 mm <sup>2</sup>				
Power cable length	<b>20</b> m	20 m	<b>20</b> m	<b>20</b> m	<b>20</b> m
Gross weight	14 kg	11 kg	16 kg	17 kg	13 kg
Package dimensions	220 x 170 x 600 mm	200 x 130 x 570 mm	220 x 170 x 870 mm	220 x 170 x 990 mm	220 x 170 x 1100 mm

# **CENTRIFUGAL PUMPS**

# FOR WATER AND OTHER LIQUIDS

# PP 60 PP 80

Elpumps PP series centrifugal pumps can be used to deliver clean water or other liquids, for example oil, at high pressure. Centrifugal pumps also allow for convenient and safe irrigation with sprinklers, nozzles and a range of other domestic or gardening applications. Elpumps centrifugal pumps are made of durable, corrosion-proof materials, guaranteeing energy-efficient and quiet operation with high performance and improved reliability.

# **APPLICATION**

- · Automatic pumping of clean water from wells, pumping of oil from tanks
- $\cdot$  Irrigation in greenhouses, horticulture and small-scale agriculture
- · Water supply for livestock farming

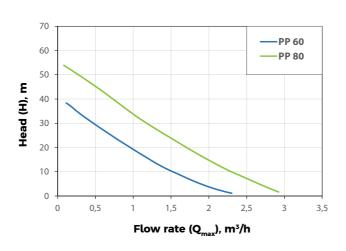


# STRUCTURE

The internal structural elements within the centrifugal pumps are composed of high-grade, corrosion-proof materials. The impeller is made of cavitation-resistant bronze, the pump casing is made of cast iron. The shaft is sealed with a modern carbon-ceramic mechanical seal.

# **FEATURES AND BENEFITS**

- · 2-year guarantee





	PP 60	PP 80
Maximum power input	550 W	900 W
Voltage / Frequency	230 V / 50 Hz	230 V / 50 Hz
Maximum flow rate	2,3 m³/h	$3,0\mathrm{m}^3/\mathrm{h}$
Maximum delivery head	40 m	55 m
Maximum suction head	8 m	8 m
Intake / discharge port diameter	1"	1"
Total suspended solids	<b>20</b> g/m³	20 g/m³
Maximum delivery temperature	35 °C	35 °C
Power cable type	H07 RN-F 3G 1 mm <sup>2</sup>	H07 RN-F 3G 1 mm <sup>2</sup>
Power cable length	1 m	l m
Gross weight	6 kg	7 kg
Package dimensions	275 x 195 x 195 mm	295 x 210 x 220 mm

# **GARDEN JET PUMPS**

FOR CLEAN WATER

JPV 600 INOX

JPV 800

JPV 900

JPP 1300 F

JPV 1300 B JPV 1300 INOX

JPV 1500

JPV 1500 B

JPV 1500 INOX

JPV 2000 B

Elpumps JPV/JPP series garden jet pumps can be used to deliver clean water at high pressure, allowing for convenient and safe irrigation with sprinklers, nozzles and a range of other domestic or gardening applications. Elpumps garden jet pumps are made of durable, corrosionproof materials and are available with an INOX stainless steel casing, INOX steel impeller and integrated water filter, guaranteeing energy-efficient and quiet operation with high performance and improved reliability. The jet pumps may not be used with saltwater, or aggressive or easily combustible substances, or liquids for human consumption besides water.

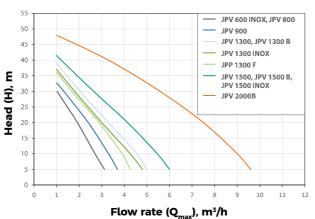
### **APPLICATION**

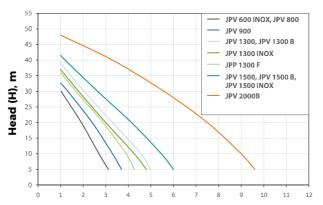
- · Automatic pumping of clean water from wells, tanks or reservoirs
- · Delivering clean water to operate high-pressure garden irrigation systems
- Creating pressure in water supply systems for small buildings
- · Irrigation in greenhouses, horticulture and small-scale agriculture
- · Water supply for livestock farming

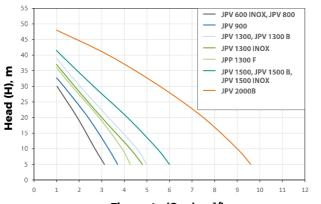
# **STRUCTURE**

The internal structural elements within the jet pumps are composed of high-grade, corrosion-proof and cavitation-resistant NORYL PPO polymer or INOX stainless steel, and the pump casing is made of NORYL PPO polymer, cast iron or INOX steel. The shaft is sealed with a modern carbon-ceramic axial seal.





















				-		
	JPV 600 INOX	JPV 800	JPV 900	JPV 1300 F	JPV 1300	JPV 1300 B
Maximum power input	600 W	800 W	900 W	1300 W	1300 W	1300 W
Voltage / Frequency	230 V / 50 Hz					
Maximum flow rate	3,6 m³/h	3,6 m³/h	3,7 m³/h	4,5 m <sup>3</sup> /h	5,4 m³/h	5,4 m³/h
Maximum delivery head	38 m	40 m	42 m	47 m	47 m	47 m
Maximum suction head	8 m	8 m	9 m	9 m	9 m	9 m
Intake / discharge port diameter	1"	1"	1"	1"	1"	1"
Total suspended solids	20 g/m³	20 g/m³	20 g/m³	20 g/m³	20 g/m <sup>3</sup>	$20 \text{ g/m}^3$
Maximum delivery temperature	35 °C					
Power cable type	H07 RN-F 3G 1 mm <sup>2</sup>					
Power cable length	1,5 m					
Gross weight	7,5 kg	11 kg	13 kg	12 kg	14 kg	14 kg
Package dimensions	360 x 275 x 200 mm	430 x 210 x 275 mm	430 x 210 x 275 mm	465 x 280 x 340 mm	430 x 210 x 275 mm	435 x 210 x 275 mm



- · Powerful 600W-2000W motor

- · Thermal overload protection
- · 2-year guarantee











With INOX

impellers

	JPV 1300 INOX	JPV 1500	JPV 1500 B	JPV 1500 INOX	JPV 2000 B
Maximum power input	1300 W	1500 W	1500 W	1500 W	2000 W
Voltage / Frequency	230 V / 50 Hz				
Maximum flow rate	5,4 m³/h	6,3 m³/h	6,3 m³/h	6,3 m³/h	10,2 m³/h
Maximum delivery head	48 m				
Maximum suction head	9 m	9 m	9 m	9 m	9 m
Intake / discharge port diameter	1"	1"	1"	1"	1 ½"
Total suspended solids	20 g/m³	20 g/m³	20 g/m³	$20 \text{ g/m}^3$	$20 \text{ g/m}^3$
Maximum delivery temperature	35 °C				
Power cable type	HO7 RN-F 3G 1 mm <sup>2</sup>	H07 RN-F 3G 1 mm <sup>2</sup>			
Power cable length	1,5 m				
Gross weight	12 kg	15 kg	15 kg	13 kg	24,5 kg
Package dimensions	420 x 230 x 310 mm	435 x 220 x 260 mm			

# **AUTOMATIC GARDEN PUMPS**

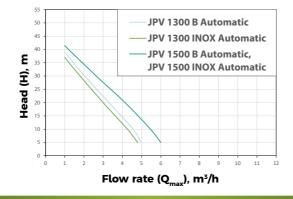
FOR CLEAN WATER

JPV 1300 B Automatic

JPV 1300 INOX Automatic

JPV 1500 INOX Automatic JPV 1500 B Automatic

Elpumps JPV series automatic garden jet pumps can be used to deliver clean water at high pressure, allowing for convenient and safe irrigation with sprinklers, nozzles and a range of other domestic or gardening applications. Elpumps garden jet pumps are made of durable, corrosionproof materials and are available with an INOX stainless steel casing, INOX steel impeller and integrated water filter, guaranteeing energy-efficient and quiet operation with high performance and improved reliability. The jet pumps may not be used with saltwater, or aggressive or easily combustible substances, or liquids for human consumption besides water.



# **APPLICATION**

- · Automatic pumping of clean water from wells, tanks or
- · Delivering clean water to operate high-pressure garden irrigation systems
- · Creating pressure in water supply systems for small buildings
- · Irrigation in greenhouses, horticulture and small-scale agriculture
- · Water supply for livestock farming

### **STRUCTURE**

The internal structural elements within the jet pumps are composed of high-grade, corrosion-proof and cavitation-resistant NORYL PPO polymer or INOX stainless steel, and the pump casing is made of NORYL PPO polymer, cast iron or INOX steel. The shaft is sealed with a modern carbon-ceramic axial seal.

- · Thermal overload protection
- · 2-year guarantee
- · Automatic START/STOP function
- · Electronic pressure and flow sensor
- · Dry-running protection
- · Special non-return valve
- · INOX stainless steel impeller and casing



· Powerful 1500W motor

· Maximum pressure of up to 4.8 bar

Flow rate of up to 6,300 liters/hour



- Powerful 1300W-1500W motor
- · Maximum pressure of up to 4.8 bar
- · Dry-running protection
- · Thermal overload protection
- 2-year guarantee











	JPV 1300 B Automatic	JPV 1300 INOX Automatic	JPV 1500 B Automatic	JPV 1500 INOX Automatic
Maximum power input	1300 W	1300 W	1500 W	1500 W
Voltage / Frequency	230 V / 50 Hz			
Maximum flow rate	5,4 m³/h	5,4 m³/h	6,3 m <sup>3</sup> /h	6,3 m³/h
Maximum delivery head	47 m	48 m	48 m	48 m
Maximum suction head	9 m	9 m	9 m	9 m
Intake / discharge port diameter	1"	1"	1"	1"
Total suspended solids	20 g/m³	20 g/m³	$20 \text{ g/m}^3$	20 g/m³
Maximum delivery temperature	35 °C	35 °C	35 °C	35 °C
Power cable type	H07 RN-F 3G 1 mm <sup>2</sup>			
Power cable length	1,5 m	1,5 m	1,5 m	1,5 m
Gross weight	17 kg	15 kg	18 kg	16 kg
Package dimensions	435 x 210 x 275 mm	420 x 230 x 310 mm	435 x 220 x 260 mm	435 x 220 x 260 mm

www.elpumps.com | AUTOMATIC GARDEN JET PUMPS

www.elpumps.com | AUTOMATIC GARDEN JET PUMPS

# **DOMESTIC WATERWORKS, 25 L**

VB 25/800

VB 25/900

VB 25/1300

VB 25/1300 B

VB 25/1300 INOX

VBP 25/1300 INOX

VB 25/1500

VB 25/1500 B

VB 25/1500 INOX

The Elpumps VB/VBP series domestic waterworks offers a complete water supply system with a compact design, delivering clean water from reservoirs or wells to be used in homes or irrigation systems and much more besides. The domestic waterworks are equipped with jet pumps made of durable, corrosion-proof materials, and are available with an INOX stainless steel casing, INOX steel impeller and integrated water filter, guaranteeing energyefficient and quiet operation with high performance and improved reliability. The robust 800W-1500W motors can deliver up to 6,300 liters of water per hour and generate a continuous water supply with constant pressure. The stainless steel pressure tanks have a capacity of 25 liters and come with an integrated gauge to read the pressure easily. The domestic waterworks may not be used with saltwater, or aggressive or easily combustible substances, or liquids for human consumption besides water.



- Automatic pumping of clean water from wells, tanks or reservoirs
- Delivering clean water to operate garden irrigation systems under permanent pressure
- Automatic water supply to houses and gardens requiring constant pressure







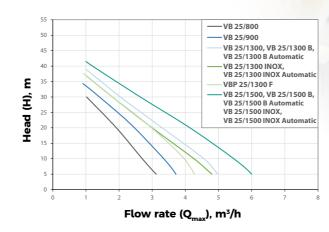


VB 25/1300 INOX

	VB 25/800	VB 25/900	VB 25/1300	VB 25/1300 B
Maximum power input	800 W	900 W	1300 W	1300 W
Voltage / Frequency	230 V / 50 Hz			
Maximum flow rate	3,6 m³/h	3,7 m³/h	5,4 m³/h	5,4 m³/h
Maximum delivery head	40 m	42 m	47 m	47 m
Maximum suction head	8 m	9 m	9 m	9 m
Intake / discharge port diameter	1"	1"	1"	1"
Container capacity	25 L	25 L	25 L	25 L
Total suspended solids	20 g/m³	20 g/m³	20 g/m³	20 g/m³
Maximum delivery temperature	35 °C	35 °C	35 °C	35 °C
Power cable type	HO7 RN-F 3G 1 mm <sup>2</sup>	H07 RN-F 3G 1 mm <sup>2</sup>	H07 RN-F 3G 1 mm <sup>2</sup>	HO7 RN-F 3G 1 mm <sup>2</sup>
Power cable length	1,5 m	1,5 m	1,5 m	1,5 m
Gross weight	17 kg	19 kg	20 kg	20 kg
Package dimensions, mm	525 x 285 x 580			

# **FEATURES AND BENEFITS**

- · Powerful 800W-1500W motor
- · Integrated pressure gauge
- · 25L pressure tank capacity
- · Available with INOX stainless steel pressure tank
- · Automatic operation with integrated pressure switch
- · Water drain screw for easy draining of residual water
- · Durable, non-corrosive, rust-proof materials
- Fitted with 1.5-meter H07 RN-F 3G 1 mm<sup>2</sup> cable
- · Thermal overload protection
- · 2-year guarantee



### **STRUCTURE**

The internal structural elements in the jet pumps within the waterworks are composed of high-grade, corrosion-proof and cavitation-resistant NORYL PPO polymer or INOX stainless steel, and the pump casing is made of NORYL PPO polymer, cast iron or INOX steel. The shaft is sealed with a modern carbon-ceramic axial seal. The high-quality flexible bag in the pressure tank is made of BUTYL rubber.













	VB 25/1300 INOX	VBP 25/1300 INOX	VB 25/1500	VB 25/1500 B	VB 25/1500 INOX
Maximum power input	1300 W	1300 W	1500 W	1500 W	1500 W
Voltage / Frequency	230 V / 50 Hz				
Maximum flow rate	5,4 m³/h	5,4 m³/h	6,3 m³/h	6,3 m³/h	6,3 m³/h
Maximum delivery head	48 m				
Maximum suction head	9 m	9 m	9 m	9 m	9 m
Intake / discharge port diameter	1"	1"	1"	1"	1"
Container capacity	25 L				
Total suspended solids	$20 \text{ g/m}^3$	$20 \text{ g/m}^3$	$20 \text{ g/m}^3$	20 g/m³	20 g/m³
Maximum delivery temperature	35 °C				
Power cable type	H07 RN-F 3G 1 mm <sup>2</sup>	H07 RN-F 3G 1 mm <sup>2</sup>	HO7 RN-F 3G 1 mm <sup>2</sup>	H07 RN-F 3G 1 mm <sup>2</sup>	H07 RN-F 3G 1 mm <sup>2</sup>
Power cable length	1,5 m				
Gross weight	15 kg	17 kg	21 kg	21 kg	17 kg
Package dimensions, mm	525 x 295 x 590	525 x 285 x 580	525 x 285 x 580	525 x 285 x 580	525 x 285 x 580 mm

# **AUTOMATIC DOMESTIC WATERWORKS, 25 L**

VB 25/1300 B Automatic VB 25/1300 INOX Automatic VB 25/1500 B Automatic

### VB 25/1500 INOX Automatic

The Elpumps VB series automatic domestic waterworks offers a complete water supply system with a compact design, delivering clean water from reservoirs or wells to be used in homes or irrigation systems and much more besides. The domestic waterworks are equipped with jet pumps made of durable, corrosion-proof materials, and are available with an INOX stainless steel casing, INOX steel impeller and integrated water filter, guaranteeing energyefficient and guiet operation with high performance and improved reliability. The robust 1300W-1500W motors can deliver up to 6,300 liters of water per hour and generate a continuous water supply with constant pressure. The stainless steel pressure tanks have a capacity of 25 liters and come with an integrated gauge to read the pressure easily. The domestic waterworks may not be used with saltwater, or aggressive or easily combustible substances, or liquids for human consumption besides water.



### **APPLICATION**

- · Automatic pumping of clean water from wells, tanks or
- · Delivering clean water to operate garden irrigation systems
- · Automatic water supply to houses and gardens requiring constant pressure









	VB 25/1300 B Automatic	VB 25/1300 INOX Automatic	VB 25/1500 B Automatic	VB 25/1500 INOX Automatic
Maximum power input	1300 W	1300 W	1500 W	1500 W
Voltage / Frequency	230 V / 50 Hz			
Maximum flow rate	5,4 m³/h	5,4 m³/h	6,3 m³/h	6,3 m³/h
Maximum delivery head	47 m	48 m	48 m	48 m
Maximum suction head	9 m	9 m	9 m	9 m
Intake / discharge port diameter	1"	1"	1"	1"
Container capacity	25 L	25 L	25 L	25 L
Total suspended solids	20 g/m <sup>3</sup>	20 g/m³	20 g/m³	20 g/m³
Maximum delivery temperature	35 °C	35 °C	35 °C	35 °C
Power cable type	H07 RN-F 3G 1 mm <sup>2</sup>			
Power cable length	1,5 m	1,5 m	1,5 m	1,5 m
Gross weight	20 kg	15 kg	21 kg	20 kg
Package dimensions, mm	525 x 285 x 580 mm	525 x 295 x 590 mm	525 x 285 x 580 mm	525 x 295 x 590 mm

- Automatic START/STOP function
- · Electronic pressure switch
- · Digital pressure gauge
- · Dry-running protection
- · Overcurrent protection
- · Inner non-return valve
- · Automatic Reset Test
- · Adjustable turn-on/turn off pressure

- · Thermal overload protection
- · 2-year guarantee
- · Powerful 1500W motor
- · Maximum pressure of up to 4.8 bar
- Flow rate of up to 6,300 liters/hour



# **DOMESTIC WATERWORKS, 50 L**

VB 50/1300 B

VB 50/1300 INOX

VB 50/1500

### VB 50/1500 INOX

The Elpumps VB/VBP series domestic waterworks offers a complete water supply system with a compact design, delivering clean water from reservoirs or wells to be used in homes or irrigation systems and much more besides. The domestic waterworks are equipped with jet pumps made of durable, corrosion-proof materials, and are available with an INOX stainless steel casing, INOX steel impeller and integrated water filter, guaranteeing energyefficient and guiet operation with high performance and improved reliability. The robust 1300W-1500W motors can deliver up to 6,300 liters of water per hour and generate a continuous water supply with constant pressure. The stainless steel pressure tanks have a capacity of 50 liters and come with an integrated gauge to read the pressure easily. The domestic waterworks may not be used with saltwater, or aggressive or easily combustible substances, or liquids for human consumption besides water.



- · Automatic pumping of clean water from wells, tanks or
- · Delivering clean water to operate garden irrigation systems under permanent pressure
- · Automatic water supply to houses and gardens requiring constant pressure



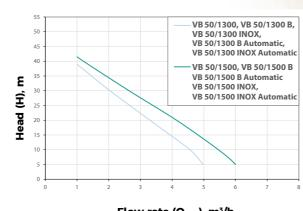




	VB 50/1300	VB 50/1300 B	VB 50/1300 INOX
Maximum power input	1300 W	1300 W	1300 W
Voltage / Frequency	230 V / 50 Hz	230 V / 50 Hz	230 V / 50 Hz
Maximum flow rate	5,4 m³/h	5,4 m³/h	5,4 m³/h
Maximum delivery head	47 m	47 m	48 m
Maximum suction head	9 m	9 m	9 m
Intake / discharge port diameter	1"	1"	1"
Container capacity	50 L	50 L	50 L
Total suspended solids	20 g/m³	<b>20</b> g/m³	<b>20</b> g/m³
Maximum delivery temperature	35 °C	35 °C	35 °C
Power cable type	H07 RN-F 3G 1 mm <sup>2</sup>	H07 RN-F 3G 1 mm <sup>2</sup>	H07 RN-F 3G 1 mm <sup>2</sup>
Power cable length	1,5 m	1,5 m	1,5 m
Gross weight	22,5 kg	22,5 kg	23 kg
Package dimensions, mm	525 x 285 x 580	525 x 285 x 580	525 x 295 x 590

# **FEATURES AND BENEFITS**

- · Powerful 1300W-1500W motor
- · Integrated pressure gauge
- · 50L pressure tank capacity
- · Available with INOX stainless steel pressure tank
- · Automatic operation with integrated pressure switch
- · Water drain screw for easy draining of residual water
- · Durable, non-corrosive, rust-proof materials
- · Fitted with 1.5-meter H07 RN-F 3G 1 mm<sup>2</sup> cable
- · Thermal overload protection
- · 2-year guarantee



Flow rate (Q<sub>max</sub>), m<sup>3</sup>/h

### **STRUCTURE**

The internal structural elements in the jet pumps within the waterworks are composed of high-grade, corrosion-proof and cavitation-resistant NORYL PPO polymer or INOX stainless steel, and the pump casing is made of NORYL PPO polymer, cast iron or INOX steel. The shaft is sealed with a modern carbon-ceramic axial seal. The high-quality flexible bag in the pressure tank is made of BUTYL rubber.







**INOX** impellers

	VB 50/1500	VB 50/1500 B	VB 50/1500 INOX
Maximum power input	1500 W	1500 W	1500 W
Voltage / Frequency	230 V / 50 Hz	230 V / 50 Hz	230 V / 50 Hz
Maximum flow rate	6,3 m³/h	6,3 m³/h	6,3 m³/h
Maximum delivery head	48 m	48 m	48 m
Maximum suction head	9 m	9 m	9 m
Intake / discharge port diameter	1"	1"	Ī"
Container capacity	50 L	50 L	50 L
Total suspended solids	20 g/m³	<b>20</b> g/m³	<b>20</b> g/m³
Maximum delivery temperature	35 °C	35 °C	35 °C
Power cable type	H07 RN-F 3G 1 mm <sup>2</sup>	H07 RN-F 3G 1 mm <sup>2</sup>	H07 RN-F 3G 1 mm <sup>2</sup>
Power cable length	1,5 m	1,5 m	1,5 m
Gross weight	24 kg	24 kg	26 kg
Package dimensions, mm	525 x 285 x 580	525 x 285 x 580	525 x 285 x 580

# **AUTOMATIC DOMESTIC WATERWORKS, 50 L**

VB 50/1300 B Automatic

VB 50/1300 INOX Automatic

VB 50/1500 B Automatic

VB 50/1500 INOX Automatic

The Elpumps VB series automatic domestic waterworks offers a complete water supply system with a compact design, delivering clean water from reservoirs or wells to be used in homes or irrigation systems and much more besides. The domestic waterworks are equipped with jet pumps made of durable, corrosion-proof materials, and are available with an INOX stainless steel casing, INOX steel impeller and integrated water filter, guaranteeing energyefficient and quiet operation with high performance and improved reliability. The robust 1300W-1500W motors can deliver up to 6,300 liters of water per hour and generate a continuous water supply with constant pressure. The stainless steel pressure tanks have a capacity of 50 liters and come with an integrated gauge to read the pressure easily. The domestic waterworks may not be used with saltwater, or aggressive or easily combustible substances, or liquids for human consumption besides water.



### **APPLICATION**

- Automatic pumping of clean water from wells, tanks or reservoirs
- Delivering clean water to operate garden irrigation systems under permanent pressure
- Automatic water supply to houses and gardens requiring constant pressure







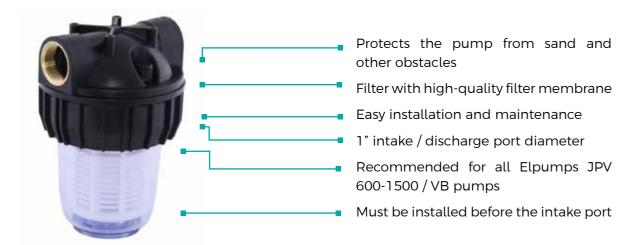


	VB 50/1300 B	VB 50/1300 INOX	VB 50/1500 B	VB 50/1500 INOX	
	Automatic	Automatic	Automatic	Automatic	
Maximum power input	1300 W	1300 W	1500 W	1300 W	
Voltage / Frequency	230 V / 50 Hz				
Maximum flow rate	5,4 m³/h	5,4 m³/h	6,3 m³/h	6,3 m³/h	
Maximum delivery head	47 m	47 m	48 m	48 m	
Maximum suction head	9 m	9 m	9 m	9 m	
Intake / discharge port diameter	1"	1"	1"	1"	
Container capacity	50 L	50 L	50 L	50 L	
Total suspended solids	$20 \text{ g/m}^3$	20 g/m³	20 g/m <sup>3</sup>	20 g/m³	
Maximum delivery temperature	35 °C	35 °C	35 °C	35 °C	
Power cable type	H07 RN-F 3G 1 mm <sup>2</sup>	HO7 RN-F 3G 1 mm <sup>2</sup>	H07 RN-F 3G 1 mm <sup>2</sup>	HO7 RN-F 3G 1 mm <sup>2</sup>	
Power cable length	1,5 m	1,5 m	1,5 m	1,5 m	
Gross weight	22,5 kg	22,5 kg	24 kg	22,5 kg	
Package dimensions, mm	525 x 285 x 610 mm	525 x 285 x 610 mm	525 x 285 x 610 mm	525 x 285 x 610 mm	



# **ACCESSORIES**

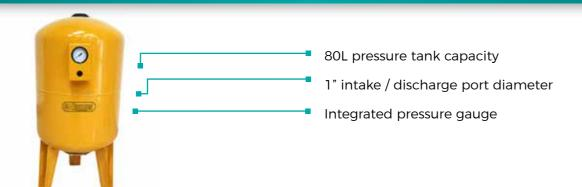
### **PUMP PRE-FILTER 1L**



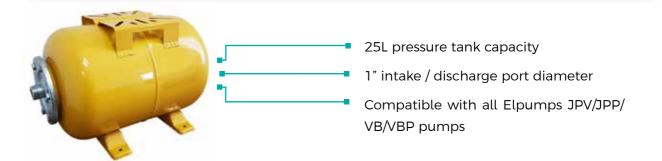
### **DSK 10 PRESSURE SWITCH AND DRY-RUNNING PROTECTION**



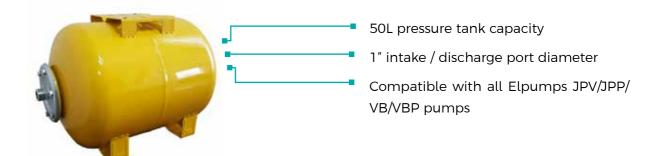
# **PRESSURE TANK 80 L**



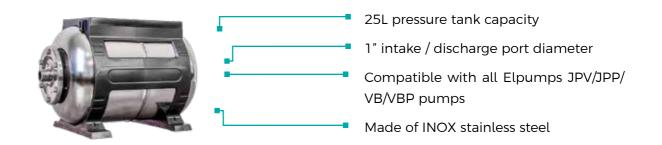
### **PRESSURE TANK 25 L**



# **PRESSURE TANK 50 L**



# **INOX PRESSURE TANK 25 L**



# **INOX PRESSURE TANK 50 L**



# **TABLE OF CONTENTS**

CLEAN WATE	R PUMPS		2	AUTOMATIC GARD	EN PUMPS	
CT 3274 W	600W, 10 m <sup>3</sup> /h, 10 m	5999881825015		JPV 1300 B Automatic	1300W, 5.4 m <sup>3</sup> /h, 47 m	5999881825558
CT 4274 W	800W, 15 m³/h, 12 m	5999881825039		JPV 1300 INOX Automatic	1300W, 5.4 m <sup>3</sup> /h, 48 m	
CT 3674	600W, 10.8 m³/h, 8 m	5999881825664		JPV 1500 B Automatic	1500W, 6.3 m <sup>3</sup> /h, 48 m	
				JPV 1500 INOX Automatic	1500W, 6.3 m <sup>3</sup> /h, 48 m	5999881825589
SUMP PUMPS	S		8	DOMESTIC WATER	WORKS, 25 L	
T 2274 S	450W, 9 m³/h, 6 m	5999881825206				
CT 3274 S	650W, 14 m³/h, 8 m	5999881825473		VB 25/800	800W, 3.6 m <sup>3</sup> /h, 40 m	5999881825831
T 4274 S	850W, 16 m³/h, 10 m	5999881825480		VB 25/900	900W, 3.7 m <sup>3</sup> /h, 42 m	5999881825107
				VB 25/1300	1300W, 5.4 m <sup>3</sup> /h, 47 m	5999881825114
DIRTY WATE	D DIIMDS		10	VB 25/1300 B VB 25/1300 INOX	1300W, 5.4 m <sup>3</sup> /h, 47 m 1300W, 5.4 m <sup>3</sup> /h, 48 m	5999881825398
JIKT T WATE	K P UMP 5		10	VBP 25/1300 INOX	1300W, 5.4 m <sup>3</sup> /n, 48 m	5999881825596 5999881825749
IEPTUN	800W, 15 m³/h, 9 m	5999881825336		VB 25/1500 INOX VB 25/1500	1500W, 5.4 m <sup>2</sup> /n, 48 m 1500W, 6.3 m <sup>3</sup> /h, 48 m	5999881825749
IEPTUN INOX	800W, 15 m <sup>3</sup> /h, 9 m	5999881825336		VB 25/1500 VB 25/1500 B	1500W, 6.3 m <sup>3</sup> /h, 48 m	5999881825411
BTSZ 400	1200W, 13 m <sup>2</sup> /h, 10 m	5999881825145		VB 25/1500 B VB 25/1500 INOX	1500W, 6.3 m <sup>3</sup> /h, 48 m	5999881825978
TSZ 400 SPECIAL	1200W, 24 m <sup>3</sup> /h, 11 m	5999881825718				3333001023376
TSZ 600 SPECIAL	1600W, 32 m³/h, 12 m	5999881825725		AUTOMATIC DOME	STIC WATERWO	RKS. 25 L
SEWAGE PUM	DS .		12			
PEVVAGE PUM	-5		12	VB 25/1300 B Automatic	1300W, 5.4 m <sup>3</sup> /h, 47 m	5999881825619
- 40== 1/	20011 20 1/1. 10			VB 25/1300 INOX Automatic	1300W, 5.4 m <sup>3</sup> /h, 48 m	5999881825367
T 4877 K	900W, 20 m³/h, 10 m	5999881825046		VB 25/1500 B Automatic	1500W, 6.3 m <sup>3</sup> /h, 48 m	5999881825541
T 4877 K INOX	900W, 20 m³/h, 10 m	5999881825312		VB 25/1500 INOX Automatic	1500W, 6.3 m <sup>3</sup> /h, 48 m	5999881825183
T 4877 K SPECIAL	900W, 22 m³/h, 10 m	5999881825695				
T 6877 K T 6877 K INOX	1600W, 26 m³/h, 18 m 1600W, 26 m³/h, 18 m	5999881825121		<b>DOMESTIC WATE</b>	RWORKS, 50 L	
T 6877 K INOX	1600W, 26 m <sup>3</sup> /n, 18 m	5999881825329 5999881825701				
Joir it of Evine		555501025701		VB 50/1300	1300W, 5.4 m <sup>3</sup> /h, 47 m	5999881825640
				VB 50/1300 B	1300W, 5.4 m <sup>3</sup> /h, 47 m	5999881825756
HIGH-PRESSI	URE SUBMERSIB	LE PUMPS	14	VB 50/1300 INOX	1300W, 5.4 m <sup>3</sup> /h, 48 m	5999881825381
				VB 50/1500	1500W, 6.3 m <sup>3</sup> /h, 48 m	5999881825657
1ulti Drain 5600/34	900W, 5.6 m <sup>3</sup> /h, 34 m	5999881825848		VB 50/1500 B	1500W, 6.3 m <sup>3</sup> /h, 48 m	5999881825763
1ulti Drain 5600/54	1200W, 5.6 m³/h, 54 m	5999881825855		VB 50/1500 INOX	1500W, 6.3 m <sup>3</sup> /h, 48 m	5999881825985
DEEP WELL PL	IMPS		16	AUTOMATIC DOME	STIC WATERWO	RKS. 50 L
3P 1/4 ProLine	1300W, 3 m³/h, 55 m	5999881825916		VB 50/1300 B Automatic	1300W, 5.4 m <sup>3</sup> /h, 47 m	5999881825190
3P 3/3 ProLine	1100W, 2.5 m³/h, 57 m	5999881825923		•	1300W, 5.4 m <sup>3</sup> /h, 48 m	5999881825244
BP 10/4 ProLine	1100W, 5.2 m³/h, 65 m	5999881825930		VB 50/1500 B Automatic	1500W, 6.3 m <sup>3</sup> /h, 48 m	5999881825220
BP 14/4 ProLine	1400W, 5.2 m³/h, 90 m	5999881825947		VB 50/1500 INOX Automatic	1500W, 6.3 m³/h, 48 m	5999881825602
P 18/3 ProLine	1000W, 3.3 m <sup>3</sup> /h, 60 m	5999881825961				
CENTRIFUGA	L PUMPS		18	ACCESSORIES		
				1L Filter		5999881825282
PP 60	550W, 2.3 m³/h, 40 m	5999881825893		DSK-10		5999881825299
P 80	900W, 3.0 m³/h, 55 m	5999881825909		Pressure tank 25 L		5999881825671
				INOX Pressure tank 25 L		5999881825886
GARDEN PUN	APS		20	Pressure tank 50 L INOX Pressure tank 50 L		5999881825688
	5		-20	Pressure tank 80 L		5999881825817 5999881825800
PV 600 INOX	600W, 3,6 m³/h, 38m	5999881825992				.,
PV 800	800W, 3.6 m³/h, 40 m	5999881825824				
PV 900	900W, 3.7 m³/h, 42 m	5999881825084				
PP 1300 F	1300W, 4.5 m³/h, 47 m	5999881825732				
JPV 1300	1300W. 5.4 m <sup>3</sup> /h. 47 m	5999881825091				

# Elpumps Ltd.

Phone +36 44 510 530

Email laszlo.aranyosi@elpumps.hu

Website www.elpumps.com

www.elpumps.com

1300W, 5.4 m<sup>3</sup>/h, 47 m

1300W, 5.4 m<sup>3</sup>/h, 47 m

1300W, 5.4 m<sup>3</sup>/h, 48 m

1500W, 6.3 m<sup>3</sup>/h, 48 m 1500W, 6.3 m<sup>3</sup>/h, 48 m

1500W, 6.3 m<sup>3</sup>/h, 48 m 2000W, 10.2 m<sup>3</sup>/h, 48 m

5999881825091

5999881825343

5999881825268

5999881825169

5999881825350

5999881825572

5999881825794

JPV 1300 B

JPV 1300 INOX

JPV 1500 INOX

JPV 2000 B

JPV 1300

JPV 1500 JPV 1500 B

